LED Tape Mud-In

Aluminum Cove Channel and Accessories

PRODUCT OVERVIEW

An extruded dual aluminum channel designed especially for indoor / dry location mud-in cove installations. Available in 6' lengths, the curved striated aluminum mud-in frame that runs the length of the mounting channel enables easy mudding. Includes an integral mounting channel and snap-on frosted lens to reduce diode glare and pixelation.

GMLighting®

Project Name	Туре
Catalog #	Date







FITS FOLLOWING LEDtask™

- · LTR-E Economy Series
- LTR-P Professional Series Dry Location
- · LTR-S Specification Series
- · LTR-S COB (Chip On Board)
- LTR-S-DTW (Dim to Warm)
- LTR-S-SV (Side View)
- LTR-S-TW (Twist Task)
- LTR-S RGBW

SPECIFICATIONS

CONSTRUCTION

 6' Extruded Aluminum and Lensed Cove Channel with mounting channel included

OPTICS

· Frosted Lens (provided)

USAGE


• Dry location

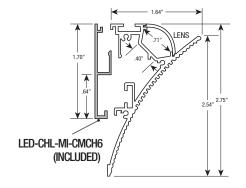
ACCESSORIES


• End caps

CONNECTORS

Soldered leads only.







ORDERING INFORMATION

]-		-		
Model	-	Туре		Format	Length
LED-CHL-MI-C6		MI		C (Cove)	6 (6')
LED-CHL-MI-C6		MI		C (Cove)	6 (6′)

Example: LED-CHL-MI-C6

Produc



ACCESSORY

Catalog No.	Description
LED-CHL-MI-CEC	(2) End Caps for LED-CHL-MI-C6 one with hole, one solid.
LED-CHL-MI-CMCH6	Mounting Channel included. See diagram above.

NOTE: Minimum order: 4 - Less than minimum order is subject to shipping charges.

